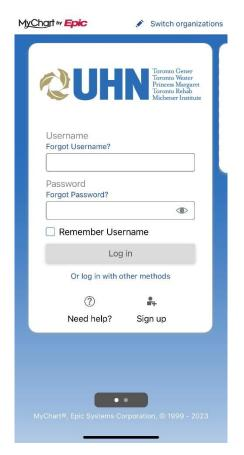
How to Find Education Materials through myUHN Patient Portal (App Version)

In this guide, you will learn **how to find patient educational materials** assigned to you by your care provider through your myUHN Patient Portal account.

1) Log in to your myUHN Patient Portal account using your **username and password**.

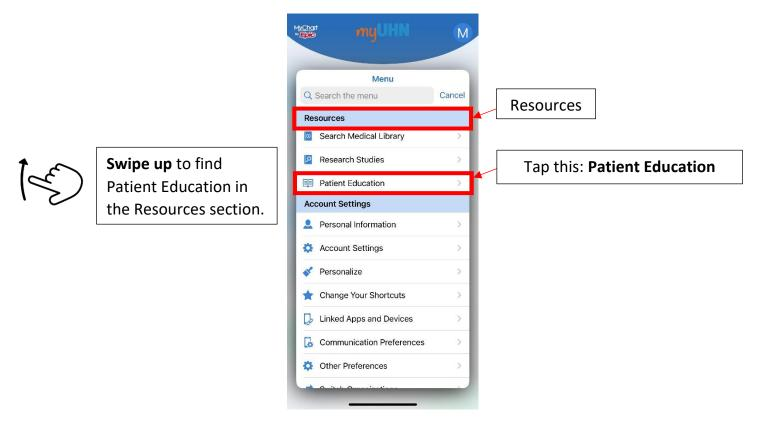


- 2) After logging in, you will see your home page. Tap **Menu** to navigate to other sections.
- To find educational material assigned to you, tap Menu and swipe up to find Patient Education in the Resources section. You will be taken to a new page.



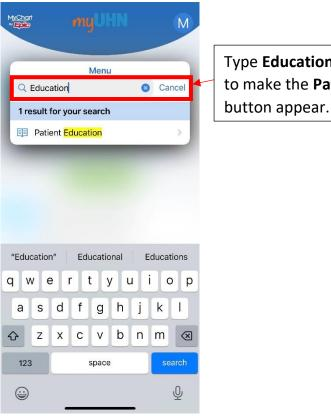
M <u>yCha</u> rt ™ Ejole	myUHN		
	Mychart Two		Menu
Visits	Menu Medications	L	
M	Messages UHN Test Results		
Appo	bintment Missed		
my 23 A	UHN Portal Notice		
	hart Two You have a virtual ent scheduled at UHN,		
	View message		

Tapping Menu will open a panel with a list of categories and subcategories.





You can also use the **search bar** at the top of the Menu. Type **Education** into the search bar and tap the Patient Education result below.



Type **Education** in the search bar to make the **Patient Education** button appear.

4) On the **Patient Education page**, you can view the education materials assigned to you. You can open any material by tapping the **Open education** button below the education resource.

Tap Back to go back to the Menu.	Back myUHN MyChorf Close M Patient Education	 Tap Close to go back to the Menu.
	Lung Transplant Resource Library	
	Assigned November 29, 2022 Open education	Open education . This button can be seen across all education material.
	 Image: Provide the second seco	

Patient Education ??

You can go back to the Menu by tapping the **Back** or **Close** button at the top of the screen.

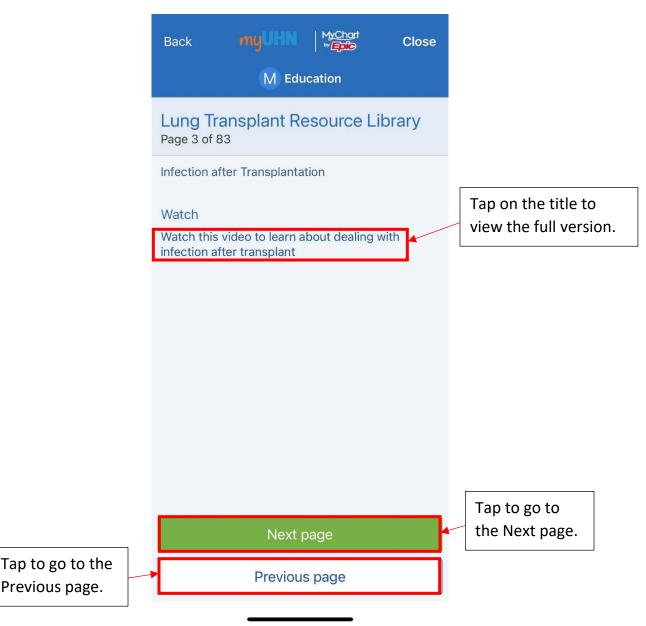
5) When you open an education resource, you will see the list of pages for this item. You can tap on each page to see more information.

Tap Back to return to	Back myUHN MyChart C M Education	lose	Tap Close to go back to the Menu.
	Lung Transplant Resource Librar 17 topics, 83 pages 4 of 83 pages reviewed	У	
	Video Library 6 pages		List of pages for the
	Call to Transplant Video Health Complications Following Transplantation	<u>></u>	education material
	Infection after Transplantation	>	
	Lifestyle Adaptations for Transplant Patients	2	
	Rejection Following Transplantation	>	
	COPD: Exercises for Easier Breathing	>	
	∧ Getting the Call to Come for Transplant 6 pages		
	Call to Transplant Video	>	
	The Call to Come for Transplant (Part 1)	>	
	The Call to Come for Transplant (Part 2)	>	
	Transplant Cancellations	>	
	Coming to the Hospital	>	
	What to bring to the hospital (The Call	~	

You can also return to the assigned education material by tapping **Back** or return to the Menu by tapping **Close.**



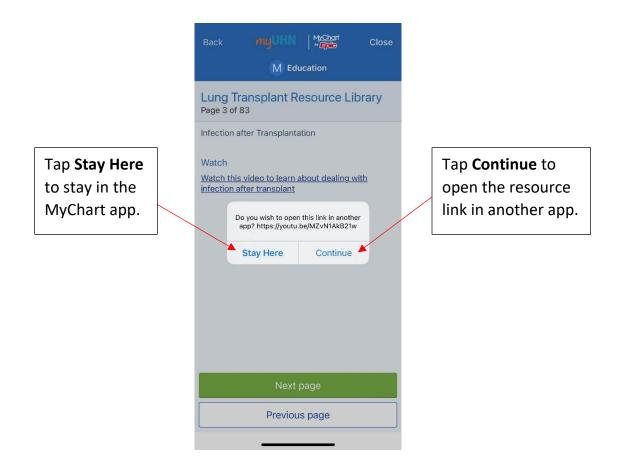
6) After selecting a page, you will see an overview of the information. Tap the **title** of the resource to view the full version.



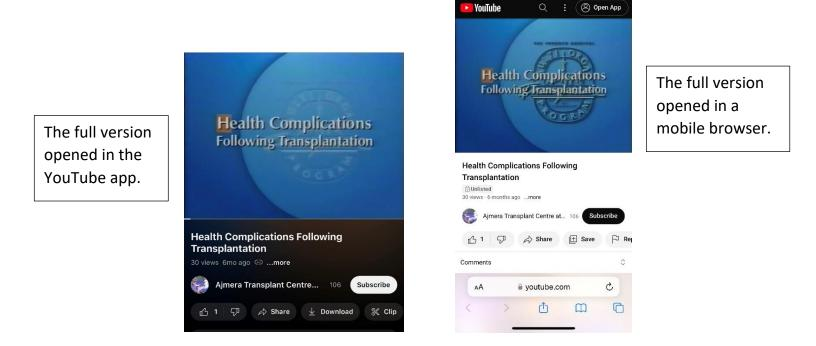
You can go to the next page of this education resource by tapping **Next page** or return to the previous page by tapping **Previous page**.

When you tap the title of the resource, a pop-up will appear asking if you wish to open the resource in another app. If you want to view the resource, tap **Continue**. If you want to remain in the MyChart app, tap **Stay Here**.





This is how the full version will appear when you tap Stay Here.





Who can I contact for help?

If you need help navigating myUHN Patient Portal or have any questions, please contact the myUHN Support Team.

Phone: 416 340 3777 Email: <u>myUHN@uhn.ca</u> Hours: Monday – Friday, 9:00 am to 5:00 pm

